

Greenwich PLT Speed Dating Teledermatology and Lesions

Thursday 3rd March 2023

Dr Khushboo Sinha | Consultant Dermatologist at GSTT and Skin Cancer Lead at LGT

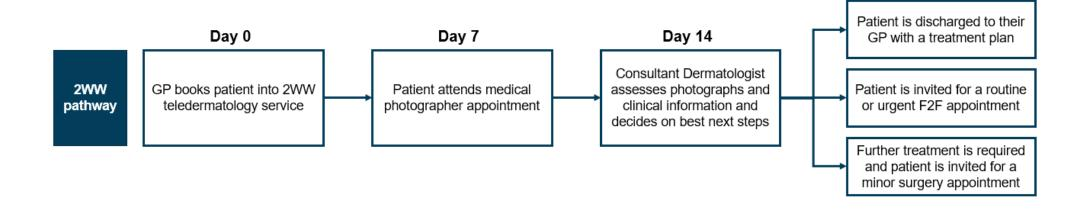
Gemma Oliver | SEL Dermatology Network Manager and Skin Matters Programme Lead







- 2019/20 GSTT Consultant and Darzi Fellow reviewed literature and spoke with established services across the UK
- Evidence debated with the SEL wide team
- Quality of images are essential for accurate diagnosis
- Medical photographers are most skilled and successful in capturing high quality images
- Disease-specific history is essential to stratify risk
- Teledermatology custom-built questionnaire directly sent directly to patient
- All centres audited in 2021: 38% of patients on a 2WW pathway could be seen with 59% being discharged







Teledermatology Criteria

Inclusion	Exclusion
1-2 lesions	Genital lesions
16-50 years old	Palmar, planter, nail lesions
	Inability to give informed consent (language impairment and/or cognitive impairment)
	Immunosuppressed patients e.g. transplant
	Lesions fully excised or suspected recurrent, including partially treated melanomas
	Lesions previously reviewed by the teledermatology service
	The referring clinician is requesting a total body skin examination/full skin check







- Network Contract Directed Enhanced Service (DES) (September 2022)
- 8.5. Early Cancer Diagnosis: A PCN is required to where available and appropriate, the use of teledermatology to support skin cancer referrals (teledermatology is not mandatory for all referrals).

Hospital Site	Specialty	Clinic Type	eRS Service Name
GSTT – Guy's	2WW	2WW Skin	Teledermatology 2WW Service - Guy's Site - Guy's & St Thomas' Hospital - RJ1 (Service ID: 7983612)
KCH – Beckenham Beacon	2WW	2WW Skin	2WW Dermatology "TELEDERM" Service for Kings @ Beckenham Beacon - RJZ31 (Service ID: 7982641)
LGT – Lewisham	2WW	2WW Skin	2WW Teledermatology Service @ Lewisham Hospital for Lewisham & Greenwich Trust-RJ2 (Service ID: 7987620)
LGT – Queen Elizabeth	2WW	2WW Skin	2WW Teledermatology Service @ Queen Elizabeth Woolwich for Lewisham & Greenwich Trust-RJ2 (Service ID: 7983195)

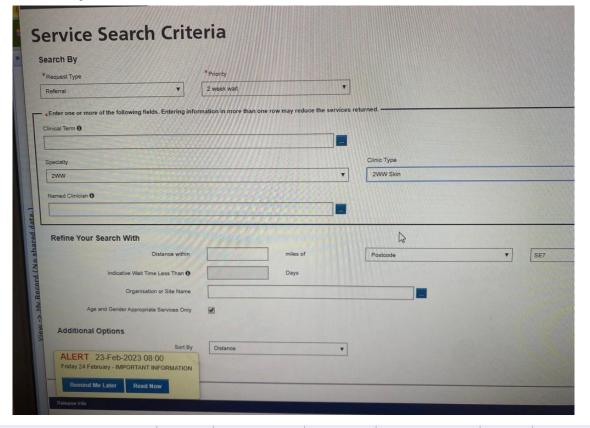




How to access on eRS

 GP sees patient and refers patient to 2WW Teledermatology pathway. Referrals to Teledermatology can only be made on eRS:

eck that the right Priority is ected (i.e. 2WW) Select 2WW from the Specialty drop down box
Select Clinic Type from the drop down menu
Click Search Secondary Care







Questionnaire texted/emailed to patient







Questionnaire must be completed by patient before photography appointment

428 U X Update 1428

Dashboard Referrals Assessments

ashboard Referrals Assessmen

U X Update :

Submission

Questionnaire consent

I consent for the answers given in this questionnaire to be used to help assess my case. I have read and understood the patient information leaflet on the teledermatology service. I understand that this service is designed to assess single skin lesions in isolation and does not replace a full skin check. Further information about this can be found in the patient information leaflet on the teledermatology service. If you would like a full skin examination, please indicate at the end of the questionnaire.

Medical photography consent

I consent to photographs being made available for teaching in the healthcare context both in this hospital and other medical teaching establishments

I am the:

Patient

Please enter your email address

alexem82@gmail.com

Q1. Where is the lesion located on your body?

Left upper back

Q2. What is the length of time the lesion has been present?

Years

Q3. What is the length of time the lesion has been changing?

Years

Q4. Any change in size?

Not sure

Q5. Any change in shape?

Q5. Any change in shape?

Not sure

Q6. Any change in colour?

Not sure

Q7. What are the lesion symptoms? (Click all that apply)

Itchy

Q8. Please add any other details you think might be helpful about the primary lesion

{Empty}

How many lesions have you been referred for?

One

Q9. What is your skin type?

Sometimes mild burn, tans uniformly

(Cream white skin, fair with any hair or eye colour)

Q10. Have you previously had skin cancer?

I don't know

Q11. Have any first degree relatives ever had a mole skin cancer (melanoma)? (parent, brother,

sister, child)

Yes

What first degree relatives ever had a mole skin cancer?

Parent

Q12. Have any second degree relatives ever had a mole skin cancer (melanoma)? (uncle, aunt,

nephew, niece, half-brother or half-sister, grandparent or grandchild)

Yes

Q13. Do you have a history of a suppressed immune system?

No

Q14. Do you have a cardiac pacemaker or implantable electronic device?

Q15. Do you take any blood thinning (anti-coagulants) medication?

No

Q16. Are you pregnant or breastfeeding?

No

Q17. Does your job mainly involve you being outdoors?

No

Q18. Have you had previous jobs that were mainly outdoors?

Q19. Do you have any outdoor hobbies? (cycling, tennis, gardening, etc)

No

Q20. Have you ever lived abroad? (hot/sunny countries)

Yes

If you have answered "Yes" to any question from Q17 to Q20, please provide details below

Born and bred in Tuscany (Centre-North of Italy).

I hardly sunbathed in my life...

Q21. Have you ever used sunbeds regularly?

att-423029210-4....rtf ^ att-423029210-4....rtf ^ Show all

Q17. Does your job mainly involve you being outdoors?

No

Q18. Have you had previous jobs that were mainly outdoors?

No

Q19. Do you have any outdoor hobbies? (cycling, tennis, gardening, etc)

No

Q20. Have you ever lived abroad? (hot/sunny countries)

Yes

If you have answered "Yes" to any question from Q17 to Q20, please provide details below

Born and bred in Tuscany (Centre-North of Italy).

I hardly sunbathed in my life...

Q21. Have you ever used sunbeds regularly?

No

Q22. Did you ever have severe or blistering sunburn as a child?

No

Q23. Do you have more than 50 moles on your body?

Yes

Q24. How often do you use sun protection?

Only when on holiday

Q25. Do you have any other medical conditions? (for example diabetes, heart/breathing problems,

etc)?

No







Photography appointment made





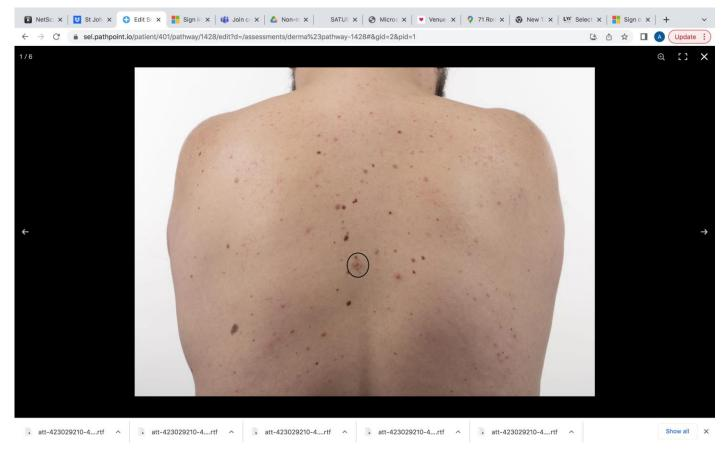


Photographer ensures consistency between referral and patient questionnaire





Photographs taken and high quality pan and dermascopic photos loaded onto eDerma platform



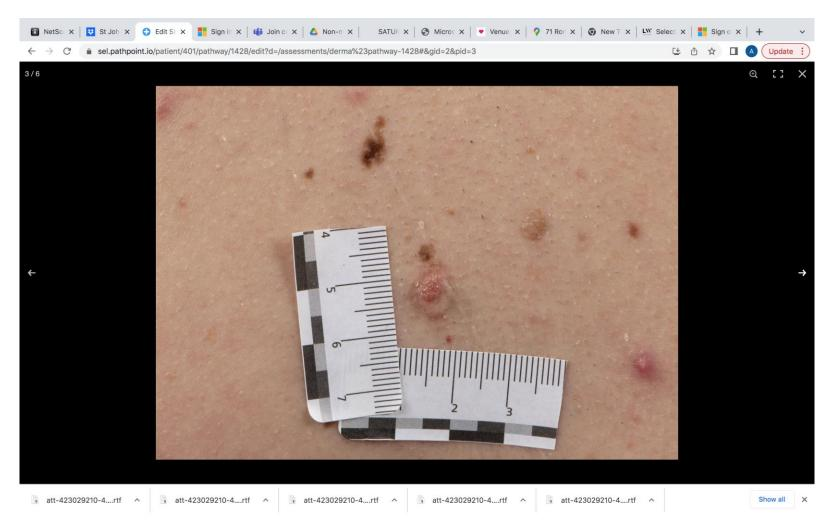






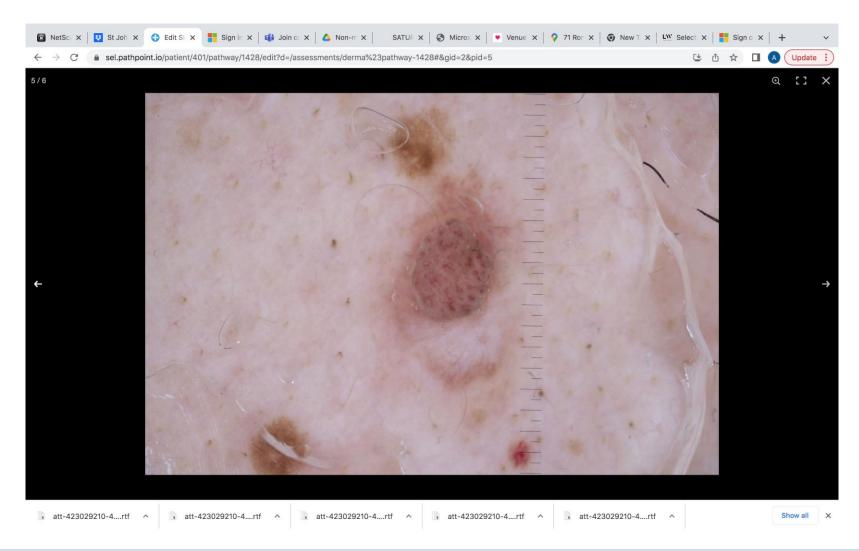










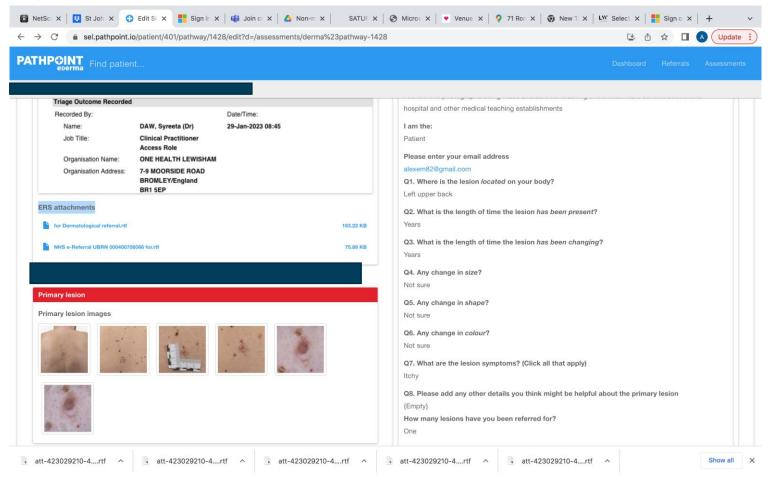








Teledermatology Consultant reviews referral and performs assessment

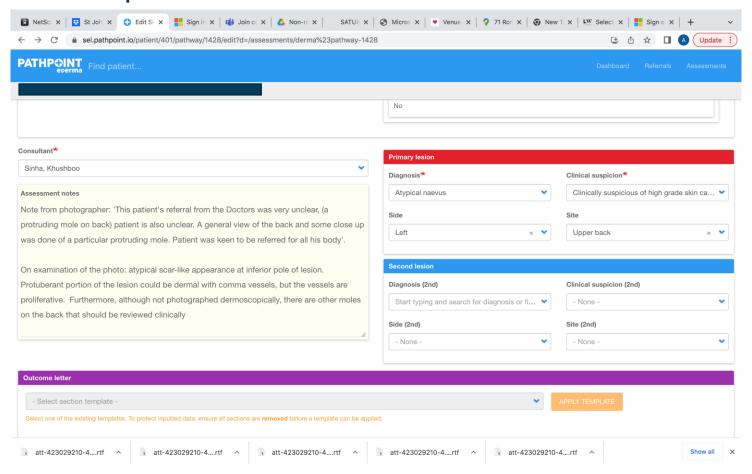








Clinician assessment is performed

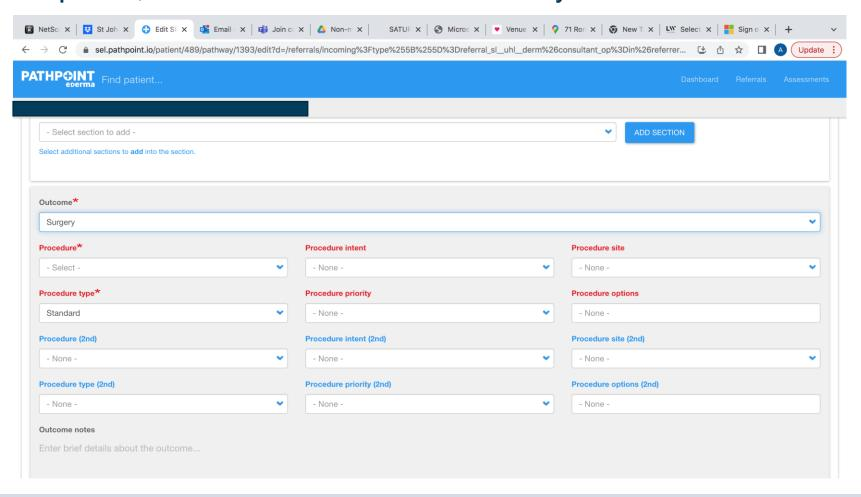








If surgery is required, the clinician can book directly onto local lists

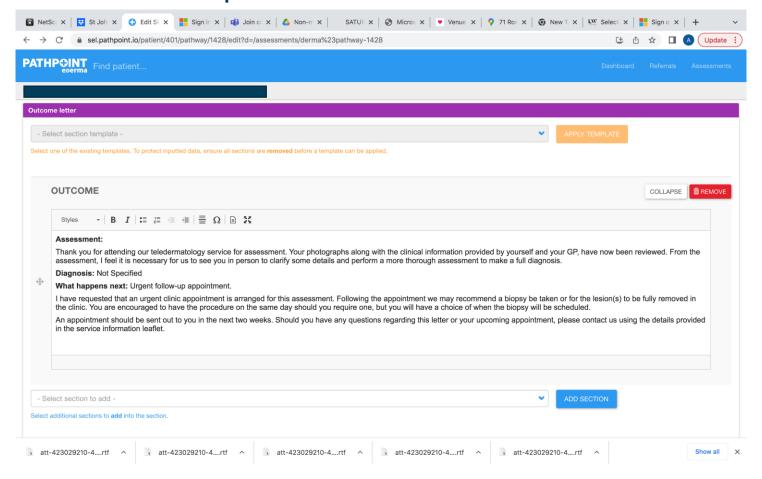








Template chosen to be sent to patient

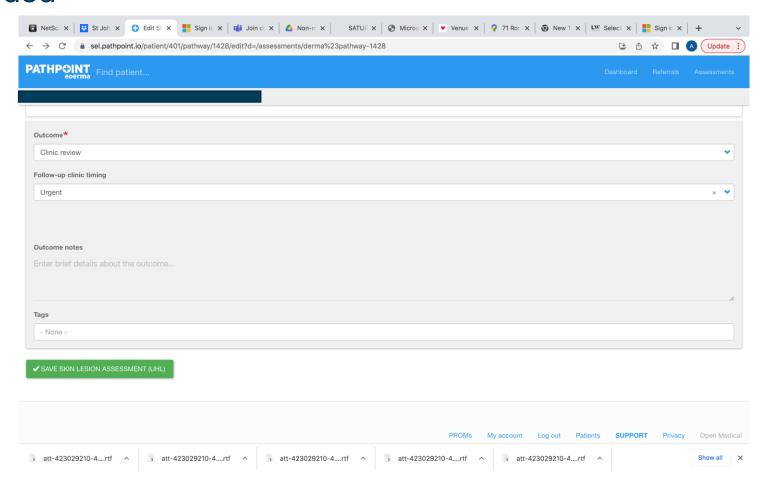








Outcome recorded

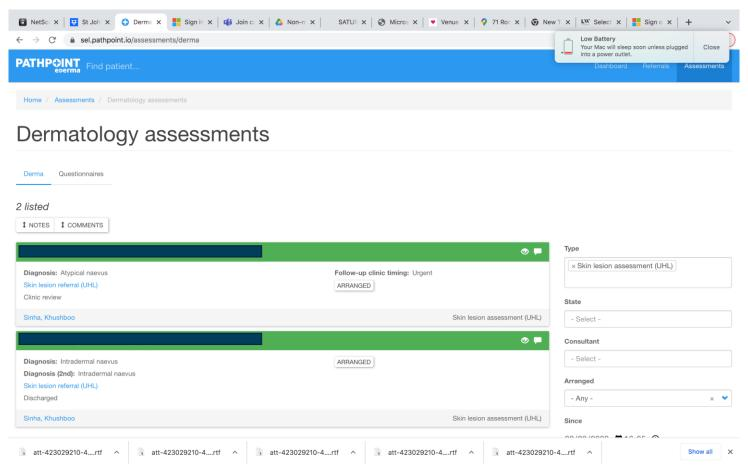






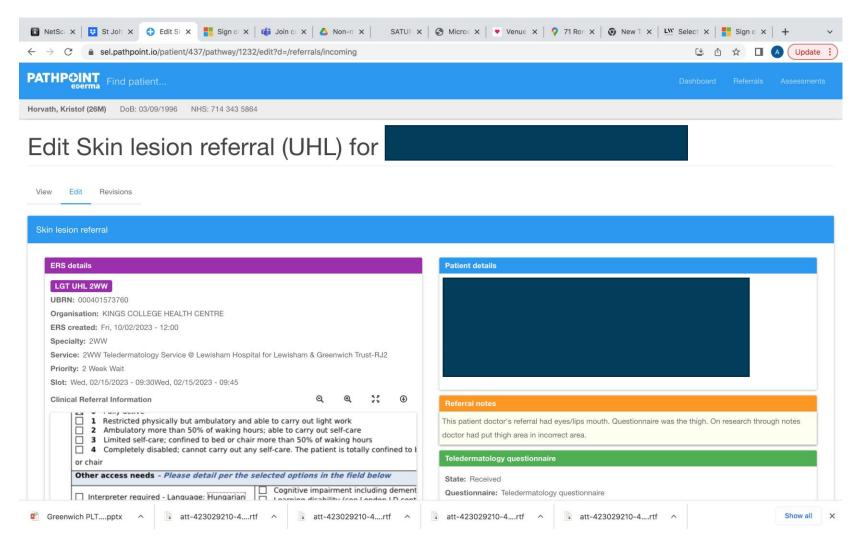


Admin task generated



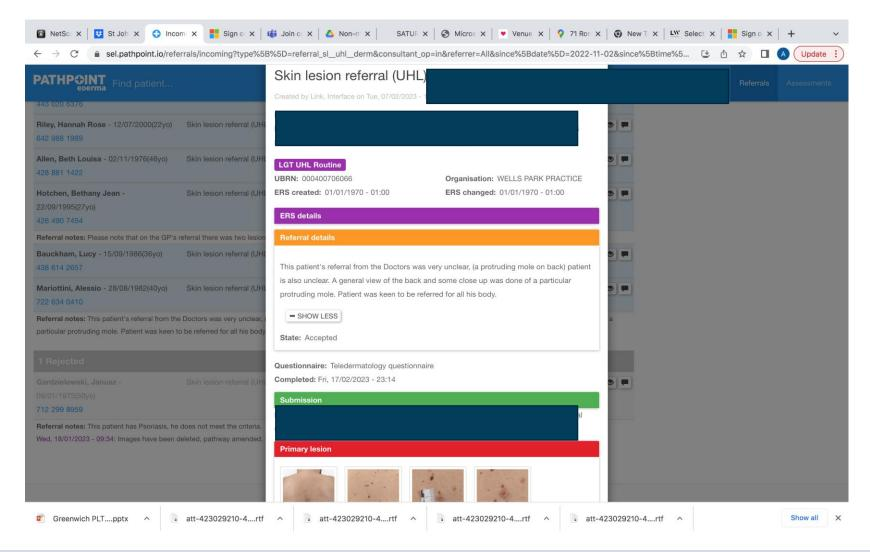






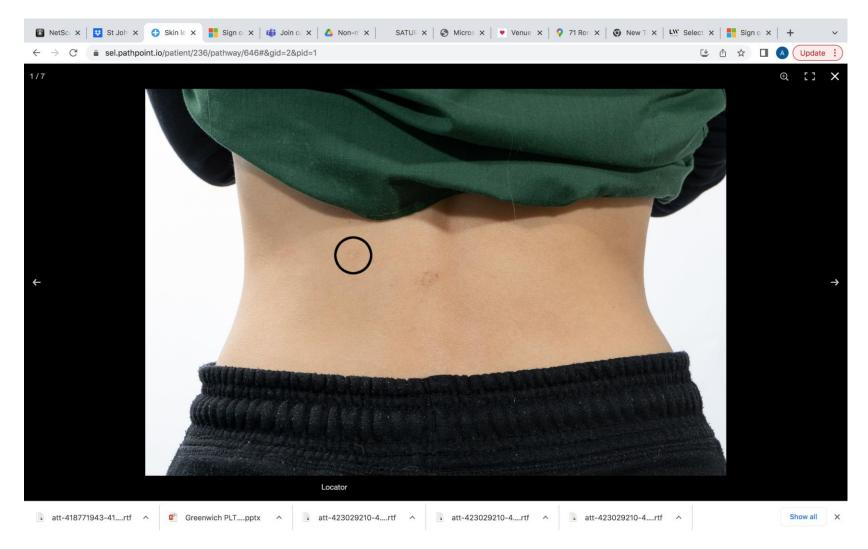






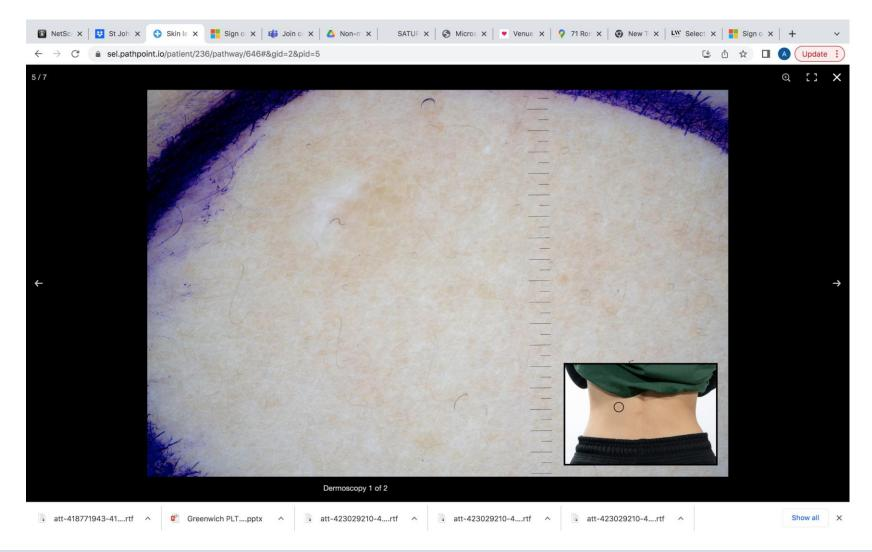


















- Referring information:
 - Accessing South East London Dermatology Services document: https://selondonccg.nhs.uk/wp-content/uploads/2022/09/Accessing-South-East-London-Dermatology-Services-1.docx
 - Quick reference poster: https://selondonccg.nhs.uk/wp-content/uploads/2022/07/SEL-Comms-poster.pdf
 - How to guide on how to take high quality photos for advice and guidance and referrals document: https://selondonccg.nhs.uk/wp-content/uploads/2022/03/Primary-care-user-guide.pdf
 - Video explaining how to take photos via PhotoSAF and download them to attach to the patients record / referral: https://vimeo.com/591539694
- Clinical guideline for primary care:
 - SEL Dermatology Guideline which include details of how to manage common conditions: https://selondonccg.nhs.uk/wp-content/uploads/dlm_uploads/2021/09/Dermatology-Guidelines-for-Primary-Care-FINAL-January-2020-1.pdf
- Teledermatology information:
 - South East London 2WW teledermatology pathway information and FAQs document: https://nhssoutheastlondon-external.newsweaver.com/1b5tpc057c/1pguwdrxgnp158l94ntyz6/external?email=true&a=5&p=2172091&t=923185
 - Criteria and how to refer document: https://nhssoutheastlondon-external.newsweaver.com/1b5tpc057c/1pguwdrxgnp158l94ntyz6/external?email=true&a=5&p=2172091&t=923185



Feedback

Do you have any questions or feedback?

Gemma Oliver | Skin Matter Programme Lead
gemma.oliver@gstt.nhs.uk